Interest rate policies, banking and the macro-economy

Vincenzo Quadrini University of Southern California

November 17, 2017

HOW DOES MONETARY POLICY AFFECT THE MACRO-ECONOMY?

TYPICAL CHANNELS: increase in money supply and low interest rates affect the macro-economy by

- lowering the cost of investment and production (cost channel);
- increasing the financing of investment and production (credit channel);
- increasing aggregate demand (demand channel).

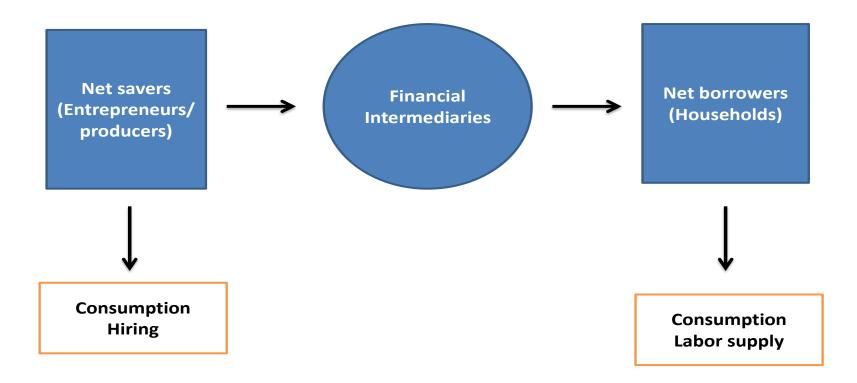
HOW DOES MONETARY POLICY AFFECT THE MACRO-ECONOMY?

- But low interest rates discourage private savings in liquid assets;
 - This may have negative macroeconomic effects.
- They also encourage financial intermediaries to increase leverage;
 - This may cause greater macroeconomic instability.

THIS PAPER

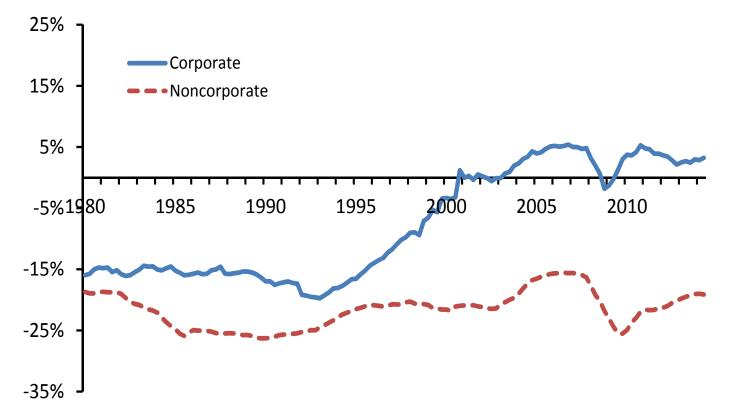
- I show the negative effects of low interest rates in a model where:
 - Financial intermediaries play a central role in the allocation of funds between sectors (from savers to borrowers).
 - Private holdings of bank liabilities have positive effects on production.
 - Leverage in financial intermediation impacts macroeconomic stability.

Schematic overview of the economy Firms: net lenders; Households: net borrowers.



Net financial assets

(In percent of nonfinancial assets)



1. Entrepreneurial sector

- Continuum of entrepreneurs with utility $E_0 \sum_{t=0}^{\infty} \beta^t \ln(c_t)$
- Technology $F(z_t, h_t) = z_t h_t$
 - $h_t = \text{Input of labor}$ $z_t = \text{Idiosyncratic shock observed <u>after</u> choosing <math>h_t$.
- They can buy bonds b_{t+1} . The budget constraint is

$$c_t + \frac{b_{t+1}}{R_t^l} = (z_t - w_t)h_t + b_t \equiv a_t$$

Optimal entrepreneur's policy

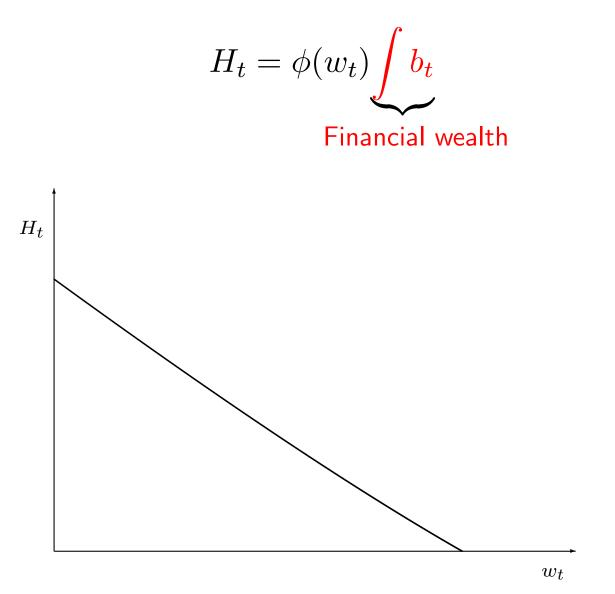
$$h_t = \phi(w_t) \mathbf{b}_t$$

$$c_t = (1-\beta)a_t$$

$$\frac{b_{t+1}}{R_t^l} = \beta a_t$$

Where
$$\phi_t$$
 satisfies $\mathbb{E}_z \left\{ \frac{z - w_t}{1 + (z - w_t)\phi_t} \right\} = 0.$

Aggregate demand of labor



2. Households sector

• Utility
$$\mathbb{E}_0 \sum_{t=0}^{\infty} \beta^t \left(c_t - \alpha \frac{h_t^{1+\nu}}{1+\nu} \right)$$

- Hold a non-reproducible asset \overline{K} (Houses). It produces χ units of consumption goods and it is traded at price p_t .
- Borrow subject to the collateral constraint

$$\frac{d_{t+1}}{R_t^i} \le \eta \mathbb{E}_t p_{t+1} k_{t+1}$$

• Budget constraint

$$c_t + d_t + (k_{t+1} - k_t)p_t = \frac{d_{t+1}}{R_t^i} + w_t h_t + \chi k_t + T_t$$

First order conditions for households

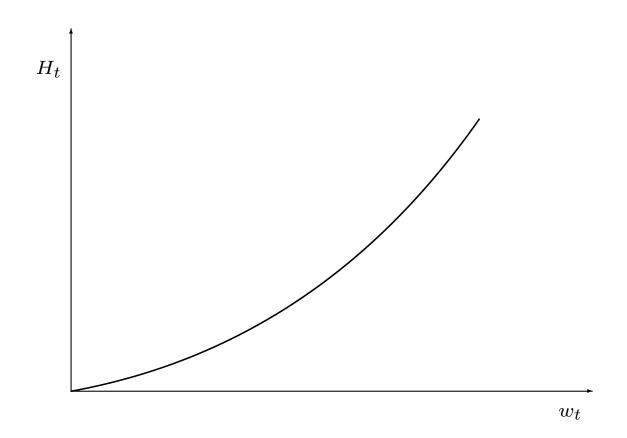
$$\alpha h_t^{\nu} = w_t$$

$$1 = \beta R_t^i (1 + \mu_t)$$

$$p_t = \beta \mathbb{E}_t \Big[\chi + (1 + \eta \mu_t) p_{t+1} \Big]$$

Aggregate supply of labor

$$H_t = \left(\frac{w_t}{\alpha}\right)^{\frac{1}{\nu}}$$

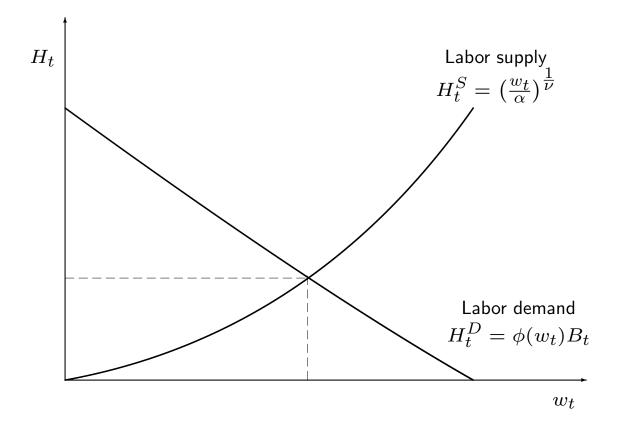


EQUILIBRIUM

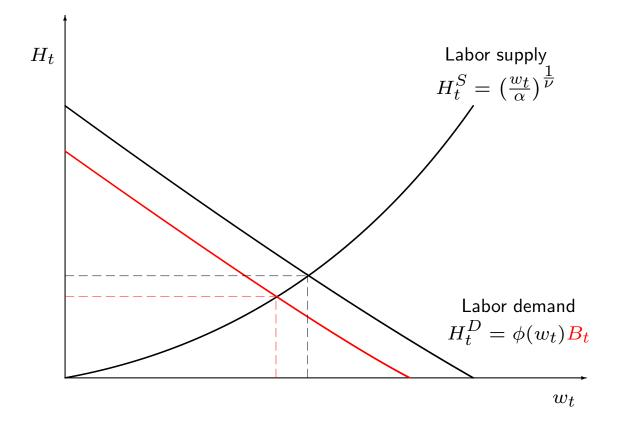
WITHOUT INTERMEDIATION

(Borrowing and lending is direct)

LABOR MARKET EQUILIBRIUM



LABOR MARKET EQUILIBRIUM (Lower stock of bank liabilities)



INTRODUCING

THE INTERMEDIATION SECTOR

3. Intermediation sector

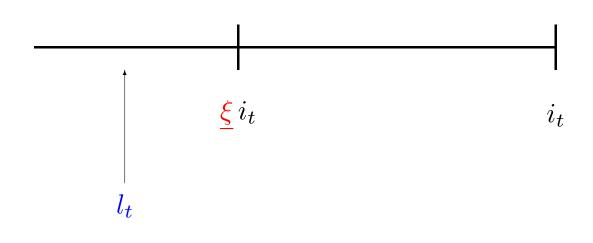
- Banks start with liabilities l_t and assets i_t .
- The liquidation value of assets is $\xi_t i_t$, with $\xi_t \in \{\underline{\xi}, 1\}$.
- Banks renegotiate if liabilities exceed the liquidation value of assets,

$$\tilde{l}_t(l_t, i_t) = \begin{cases} l_t, & \text{if } l_t \leq \xi_t i_t \\\\ \xi_t i_t & \text{if } l_t > \xi_t i_t \end{cases}$$

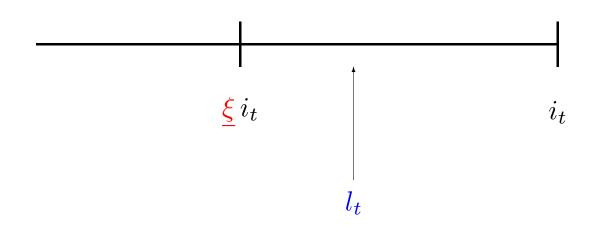
• There is an intermediation cost that rises with leverage.

$$\varphi\left(\frac{l_{t+1}}{i_{t+1}}\right)l_{t+1}$$

LOW LEVERAGE (No default)



HIGH LEVERAGE (Possibility of default)



Monetary/fiscal authority

- Policy interventions are in the form of asset purchases.
- It purchases bank liabilities with taxes paid by households.
- Budget constraint:

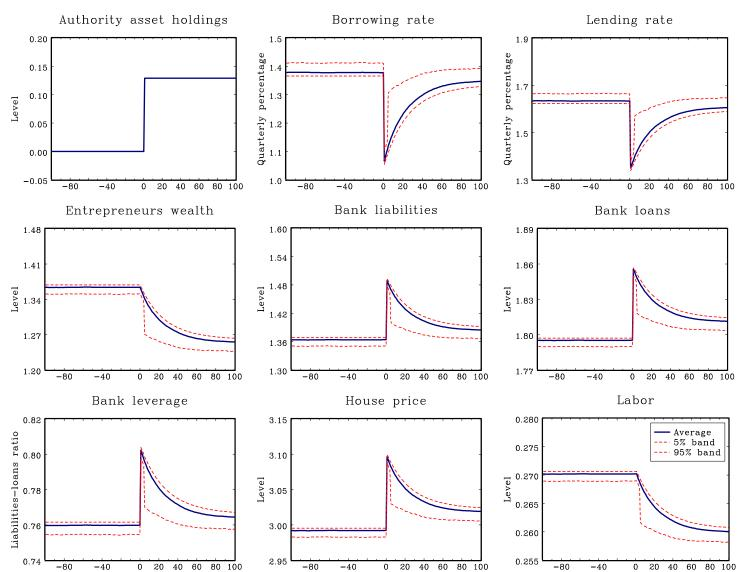
$$M_t = \frac{M_{t+1}}{R_t^l} + T_t.$$

Market equilibrium for bank liabilities

 $B_{t+1} + M_{t+1} = L_{t+1}$

SIMULATION EXERCISE

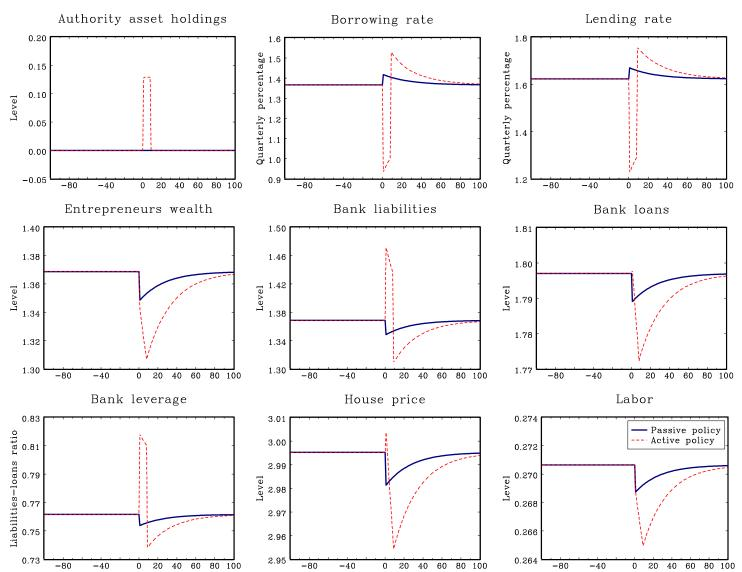
- Asset purchases by the monetary/fiscal authority is $M_{t+1} = 0$ for the initial period.
- Then M_{t+1} increases permanently to 10% the value of bank liabilities.
- I simulate the model in response to a random sequence of ξ_t .
- I then repeat the simulation 1,000 times with each simulation induced by a new sequence of ξ_t draws.



Repeated simulations

For a particular sequence of shocks

- The shock $\xi_t = 1$ except for one quarter.
- Two policies:
 - 1. **Passive**: $M_{t+1} = 0$ and does not respond to the shock.
 - 2. Active: M_{t+1} increase for eight quarters in response to the shock.



Simulation with only one negative shock

CONCLUSION

- Low interest rates induced by monetary policy may encourage lending but they also discourage savings.
- To the extent that savers make production and investment decisions, lower savings may have negative macroeconomic effects.
- Low interest rates also encourage leverage in financial intermediation which increases financial and macroeconomic instability.